





SOD-882L CASE

APPLICATIONS:

- DC-DC converters
- Voltage clamping
- · Protection circuits
- · Battery powered applications including cell phones, digital cameras, pagers, PDAs, laptop computers, etc.

Semiconductor Cor

www.centralsemi.com

DESCRIPTION:

The CENTRAL SEMICONDUCTOR CFSH01-30 is a high quality Schottky diode designed for applications where ultra small size and low leakage current are prime requirements. Packaged in a SOD-882L package, this component provides performance characteristics suitable for the most demanding size constrained applications.

MARKING CODE: Z

FEATURES:

- Current (I_O=100mA)
- Very low reverse current (30nA TYP @ 10V)
- Low forward voltage drop (V_F=0.41V TYP @ 10mA)
- Small, ultra low profile 1.0mm x 0.6mm x 0.4mm leadless surface mount package

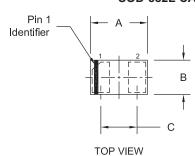
MAXIMUM RATINGS: (T _A =25°C)	SYMBOL		UNITS
Peak Repetitive Reverse Voltage	V_{RRM}	30	V
Average Forward Current	IO	100	mA
Peak Forward Surge Current, tp=8.3ms	^I FSM	500	mA
Power Dissipation	P_{D}	100	mW
Operating Junction Temperature	T_J	-65 to +125	°C
Storage Temperature	T _{stg}	-65 to +150	°C
Thermal Resistance	$\Theta_{\sf JA}$	1000	°C/W

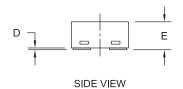
ELECTRICAL CHARACTERISTICS: (T_A=25°C unless otherwise noted) SYMBOL **TEST CONDITIONS** TYP MAX **UNITS V_R=10V** 30 300 nΑ I_R BV_{R} I_R=100μA 30 ٧ V_{F} I_F=10mA 0.41 0.46 ٧ C_{J} V_R=0, f=1.0MHz 7.0 рF

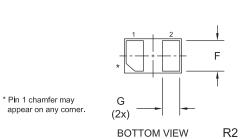
SURFACE MOUNT SILICON **SCHOTTKY DIODE**



SOD-882L CASE - MECHANICAL OUTLINE







DIMENSIONS						
	INCHES		MILLIMETERS			
SYMBOL	MIN	MAX	MIN	MAX		
Α	0.037	0.041	0.95	1.05		
В	0.022	0.026	0.55	0.65		
С	0.026		0.65			
D	0.000	0.002	0.00	0.05		
E	0.012	0.016	0.30	0.40		
F	0.018	0.022	0.45	0.55		
G	0.008	0.012	0.20	0.30		

SOD-882L (REV:R2)

LEAD CODE:

- 1) Cathode 2) Anode

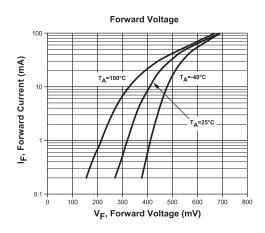
MARKING CODE: Z

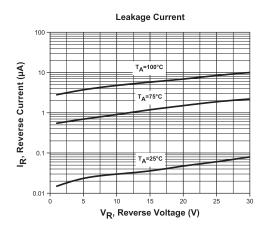
R1 (29-September 2015)

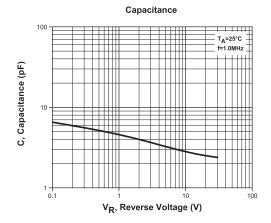
SURFACE MOUNT SILICON SCHOTTKY DIODE



TYPICAL ELECTRICAL CHARACTERISTICS





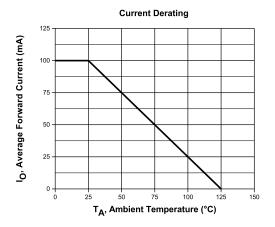


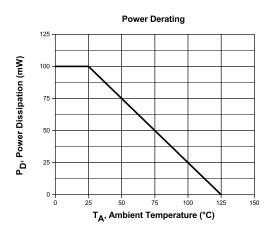
R1 (29-September 2015)





TYPICAL ELECTRICAL CHARACTERISTICS





OUTSTANDING SUPPORT AND SUPERIOR SERVICES



PRODUCT SUPPORT

Central's operations team provides the highest level of support to insure product is delivered on-time.

- Supply management (Customer portals)
- · Inventory bonding
- · Consolidated shipping options

- · Custom bar coding for shipments
- · Custom product packing

DESIGNER SUPPORT/SERVICES

Central's applications engineering team is ready to discuss your design challenges. Just ask.

- Free quick ship samples (2nd day air)
- Online technical data and parametric search
- SPICE models
- · Custom electrical curves
- Environmental regulation compliance
- · Customer specific screening
- · Up-screening capabilities

- · Special wafer diffusions
- · PbSn plating options
- Package details
- · Application notes
- · Application and design sample kits
- · Custom product and package development

CONTACT US

Corporate Headquarters & Customer Support Team

Central Semiconductor Corp. 145 Adams Avenue Hauppauge, NY 11788 USA

Main Tel: (631) 435-1110 Main Fax: (631) 435-1824

Support Team Fax: (631) 435-3388

www.centralsemi.com

Worldwide Field Representatives:

www.centralsemi.com/wwreps

Worldwide Distributors:

www.centralsemi.com/wwdistributors

For the latest version of Central Semiconductor's LIMITATIONS AND DAMAGES DISCLAIMER, which is part of Central's Standard Terms and Conditions of sale, visit: www.centralsemi.com/terms

(000)www.centralsemi.com